GOMS Eblast 08-25-15

Principal's Message

Good afternoon,

Rocklin Unified School District has partnered with the learning management system called Schoology in order to help our teachers, students, and parents work together to ensure our students succeed with their academic goals. Schoology will better help GOMS challenge our students to succeed in mastering the California Common Core State Standards. Calendars, assignments, tests, and Turn-it-In are just a few ways that we will be utilizing Schoology with our students at GOMS.

Parents must sign-in and create an account in Schoology before accessing their students' information, calendars, grades, and assignments. Our students will be sent home with a log in which you will use to create an account for your student. I have attached the easy, step by step instructions for you to create your account with in Schoology. Once your account has been created you will be able to access your child's Schoology account for their entire RUSD educational career without creating a new account.

Please be on the look out for your access code when your student comes home tomorrow, August 26, 2015. We are excited to start utilizing new technologies such as Schoology to better serve and educate our students. Please let me know if you have any questions or concerns regarding GOMS.

I hope to see you at GOMS Back to School Night tomorrow.

Best regards, Jay Holmes, Principal Granite Oaks Middle School

Back to School Night Reminder

Back to School Night is Wednesday, August 26, 2015. This event is designed for parents only. Your student will bring home a personalized invitation with a schedule for you to follow and a map of the campus.

The schedule will be as follows:

OPTIONAL SESSION: 5:45 – 6:10 p.m. – Presentation of Granite Oaks Strategic Plan

GENERAL SESSION:

Parents will visit their student's classrooms

1 st period	6:30 – 6:40 p.m.
2 nd period	6:43 – 6:53 p.m.
3 rd period	6:56 – 7:06 p.m.
4 th period	7:09 – 7:19 p.m.
5 th period	7:22 – 7:32 p.m.
6 th period	7:35 – 7:45 p.m.
7 th period	7:48 – 7:58 p.m.

If you are a parent of an Honor Band student you will meet in M-1 at 6:15 – 6:25 p.m.





Schoology LMS Parent Resources: www.rocklinusd.org/LMS

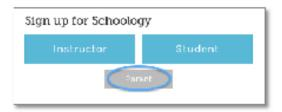
Register to View Your Child's Activity

Parents will need only a single access code to register for an account that will allow them to view all of their child's Schoology activity. Multiple parents and/or guardians can use the same Parent Access Code to set up their individual parent accounts.

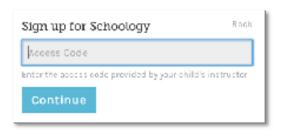
- In your browser, navigate to www.schoology.com.
- 2. In the top right corner of the screen, click the Sign Up button.



3. Select Parent from the options.



4. You should have received a Parent Access Code from your child's school. Enter that code here:



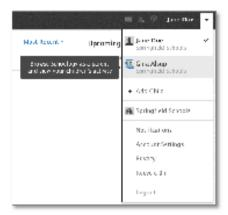




Enter your name, email address, and password.



6. Once you log in, you'll be directed through a tutorial. You can browse your child's activities by selecting your child's name from the top right dropdown. If you have more than one child (at any school within the district) and have received multiple access codes, click +Add Child to setup them up under the same account.



- You will receive a confirmation email from Schoology asking you to verify your email address, completing the registration process.
- The Parent Guide can be found here: https://support.schoology.com/hc/enus/articles/201000873-Parent-Guide
- There is a free mobile iOS and Andriod app too! Search the app store or marketplace for Schoology. <u>Important Tip: Choose Username Login</u>, and then under the select school field search for your student's school.